

MICRO HICORDER 8205-10, 8206-10

Recorders





Successor to the long-popular Model 8202 & 8203 MICRO HiCORDERs

True RMS Voltage and Current Recorders with Multimeter Operability!

The MICRO HiCORDERs **8205-10** and **8206-10** incorporate the latest technology in **HIOKI**'s best selling MICRO HiCORDER **8200** series. Maintaining the operational simplicity of an analog multimeter, these data recorders offer easy to use features such as;

- A fast LCD level meter vs. a stylus to quickly display the measured level
- True RMS rectification system to accurately read distorted waveforms
- Climate-resistant recording paper is easy to read and lasts longer!
- Sampling rate of 100 samples/second with selectable chart speeds

There are two models to choose from. The **8205-10** has one channel for recording either AC/DC voltage or AC current, while the **8206-10** has two channels for recording of AC voltage and AC current simultaneously, allowing it to be used for recording power line fluctuations. Packaged in a rugged case, the **HIOKI MICRO HICORDERs** work where you work!







The Standard for Recorders

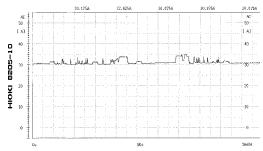
Depending on your application, select either the 8205-10 for general applications or the 8206-10 for power lines.

8205-10: For Recording AC Voltage, DC Voltage, or AC Current on a Single Channel

The 8205-10 can be used for basic recording in a wide range of applications, with features such as a wide AC/DC measurement range of 0.1V to 500V, an analog level monitor function, and a special clamp-on probe for recording large currents.

●Range:AC/DC 0.1V to 500V (AC 10A to 500A when using the 9651, AC 10A to 1000A when using the 9668) ●Input Channels: One, for voltage or current ●Paper Feed Speed: 20 cm/min to 2 cm / hr ●Sampling Frequency: 10ms





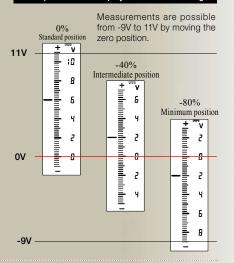
- · Range and mode setting data is printed every 10 divisions.
- Voltage or current values can be read directly from the vertical axis scale.
- · Time is printed every 5 divisions.
- · Interval printing of average values on a grid with points every 2 divisions.

Easy viewing of the input level with a fullrange level monitor. For DC measurement, the zero position can be changed in steps that are -20% of the



range, which is convenient for tasks such as recording both polarities.

Example of a level display for the DC 10V range

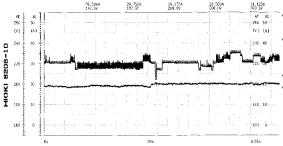


SECIENT : For 2-Channel Special Purpose Recording of AC Voltage and Current from Power Lines

The 8206-10 provides simultaneous voltage and current measurement (a frequent requirement of power line management) along with a zoom function that allows 2X recording centered around the range value. Providing ranges that are expressly intended use with power lines, the instrument is capable of recording voltages of up to 600V.

●Range: AC 100V, 200V, or 500V (AC 10A to 500A when using the 9651, AC 10A to 1000A when using the 9668) ●Input Channels: Two, for simultaneous recording of voltage and current ●Paper Feed Speed: 60 cm/hr to 2 cm/hr ●Sampling Frequency: 10ms





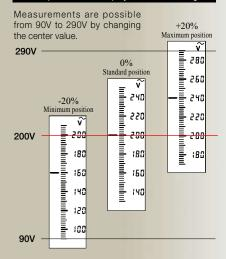
- Range and mode setting data is printed every 10 divisions.
- Voltage or current values can be read directly from the vertical axis scale.
- Time is printed every 5 divisions. · Interval printing of average values on a grid with points every 2 divisions.

For voltage measurements, the display can be expanded from 25% to -35% around the center of the range. The center value can be changed in steps that



are -10% of the range, which is convenient when it is necessary to adjust the measurement position for electric circuits with different rated voltages.

Example of a level display for the 200V range



Simple Operation, Rugged Design and Quiet!

NEW MICRO HICORDER



Operational simplicity with multimeter ease-of-use.



Intuitive analog dials are used to set the input range and paper feed speed. This makes the recorders as easy to operate as a multimeter.



The 8206-10 has two recording channels, one for voltage and one for current. (clamp on sensor sold separately)



With 2-channel recording, a single instrument can simultaneously record both voltage and current. This is ideal for management and testing of power lines.



A sensor allow measurement up to 1000A. (clamp on sensor sold separately)



The recorder provides selectable current ranges. Used together with a special clamp on sensor, this makes it possible to read values directly and eliminates the need for scaling conversion. In addition to 100A and 500A sensors, a sensor has been added to allow measurement up to 1000A.



Sensitized recording paper provides clean, easy-to-read printouts.



Sensitized recording paper is used, providing clean, quiet recording. Further, HIOKI's RECORDING PAPER 9236-01 and provides superior climate resistance and is much less susceptible to discoloration due to chemical exposure than ordinary thermal recording paper, providing much longer print life.

Paper feed speed and recording time

*With a time axis resolution of 80 points / DIV (1DIV=10mm)

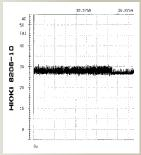
| while a time aris resolution of so points? Bit (1811 Tollin) | | | | | | |
|--------------------------------------------------------------|-----------------------------|-------------------------------------------------------|--|--|--|--|
| 8205-10 Paper feed speed | 8206-10 Paper feed speed | 9235,9236-01 Sensitizedpaper 15m (49ft 2.5in) roll | | | | |
| 20 cm (7.9 in)/m | - | 1 hr 15 m | | | | |
| 6 cm (2.36 in)/m | - | 4 hr 10 m | | | | |
| 60 cm (23.8 in)/m | 60 cm (23.8 in)/hr | 1 day 1 hr | | | | |
| _ | 60 cm (23.8 in)/hr | 3 days 3 hr | | | | |
| 10 cm (3.94 in)/hr | 10 cm (3.94 in)/hr | 6 days 6 hr | | | | |
| _ | 6 cm (2.36 in)/hr | 10 days 10 hr | | | | |
| 2 cm (0.79 in)/hr | 2 cm (0.79 in)/hr | 31 days 6 hr | | | | |

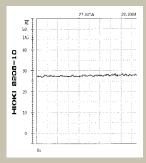
Adaptable for Special Applications

As a special-order option, the DC power supply connector can be converted to a signal input terminal. Although this makes it impossible to use a DC power supply, it allows recording on paper to be turned on or off externally, or to input a contact signal and record the occurrence of events on recording paper. Please contact your nearest HIOKI sales representive for details.

- Special order modification (disables DC power supply)
 External CHART ON / OFF control
- · Event recording

Standard/Average Print Modes






Standard Mode

Average Mode

For printing, you can select standard mode or average mode.

- Standard mode prints values interpolated from the maximum and minimum values sampled every 10 ms. This is effective for recording widths of steep input signal changes, such as instantaneous power outages.
- Average mode prints the average value of the data during the print interval. This makes it possible to print something that is smooth and easy to see, at times when there are violent fluctuations.
- * Switch to average mode by holding down the paper feed button when turning on

Example of Instantaneous Power Outage Recording



50 Hz

60 Hz

This example shows recording of a simulated instantaneous power outage by the 8206, for AC 100V with frequencies of 50Hz or 60Hz and 0V durations of 0.5, 1, 2, 4. or 8 cycles.

Even for a 0.5 cycle instantaneous power failure, the high speed response can catch the line abnormality.



In addition to a universal power AC supply of 100 to 240V, the recorders can operate on 9.5 to 14V DC power supplies. This is useful outdoors and in other field applications.

* Runs off either AC or DC. DC cannot be used as a backup power supply.

8205-10 and 8206-10 Common Specifications Recording method | 60mm (2.36in) amplitude (1 DIV = 10mm/0.39in), heat-sensitive recording Level meter and scaling values by LCD bar graph, plus other Display setting information Sampling rate 100S/s (sampling period : 10ms fixed) Recording time axis accuracy Within ±0.5%. **Environmental conditions** Operation: +5°C (41°F) to +40°C (104°F), 35% to 80% rh Storage: -10°C (14°F) to +50°C (122°F), within 80% rh (non-condensating) Applicable Safety: EN61010 standards EMC: EN61326, EN61000-3-2, EN61000-3-3 Power $100\ to\ 240V\ AC$ (auto selecting) at $50/60\ Hz,$ or $9.5\ to\ 14V\ DC$ Maximum power consumption 30 VA maximum (AC or DC operation) Dimensions and mass 250mm (9.4in) × 122mm (4.8in) × 93.5mm (3.66in), 1.2kg (42.33oz) **RECORDING PAPER 9235** × 1, Roll paper holder × 2, Power cord × 1, Included Accessories CONNECTION CORD 9257 × 1, CARRYING CASE 9344 × 1

■ External appearance and dimensions (for both the 8205-10 and 8206-10)



| | 8205-10 (Accuracy at 23 ±5°C/73 ±9°F, 35 to 80 % rh; accuracy guaranteed for 1 year) | | 8206-10 (Accuracy at 23 ±5°C/73 ±9°F, 35 to 80 % rh; accuracy guaranteed for 1 year) | | | | | | |
|------------------------------------------------------------------|--------------------------------------------------------------------------------------------------------------------------------------------------------------------------------------------------------------------------------------------------------------------------------------------------------------------------------------------------------------------------------------------------------------------------------------------------------------------------------------------------------------------------------------------------------------------------------------------------------------------------------------------------------------------------------------------------------------------------------------------------------------------------------------------------------------------------------------------------|-------|-------------------------------------------------------------------------------------------------------------------------------------------------------------------------------|--------|--------|--------|--------|--------|--------|
| Input channels | One channel, AC or DC voltage, or one channel AC current. (Simultaneous recording not available, one channel may be either type, input is voltage isolated.) | | One channel AC voltage and one channel AC current. (Simultaneous recording based on two channel alternating sampling, for commercial power lines, input is voltage isolated.) | | | | | | |
| Voltage measurement ranges * Resolution = 400points/ range | 0.1, 0.2, 0.5, 1, 2, 5, 10, 20, 50, 100, 200, or 500V AC/DC. In DC mode, the zero position can be set in steps of 20% of the range. Max. input voltage: 500V rms. Accuracy: ±2% of the range. (ACV/ 45Hz to 66Hz) Frequency characteristic: 20Hz to 30kHz/ +3 dB to -3 dB Max. rated voltage to earth: 500V rms (the maximum voltage that can be applied between input channel and chassis without damage) 100, 200, or 500V AC, Max. input voltage: 600V rms. Magnified display from +25% to -35% of the range. Center position of the magnified display can be set in 10% steps from +20% to -20%. Accuracy: ±2% of the range. (45Hz to 66Hz) Frequency characteristic: 30 Hz to 30 kHz/ +0.5 dB to -3 dB Max. rated voltage to earth: 600V rms (the maximum voltage that can be applied between input channel and chassis without damage) | | | | | | | | |
| | Combination accuracy with the clamp-on sensor (% of full scale value) | | | | | | | | |
| 1 0 | | Range | 10A | 20A | 50A | 100A | 200A | 500A | 1000A |
| | | 9650 | ±3.8% | ±3.65% | ±3.56% | ±3.53% | - | - | - |
| | | 9651 | ±5.0% | ±4.25% | ±3.8% | ±3.65% | ±3.58% | ±3.53% | - |
| | | 9668 | ±8.0% | ±6.5% | ±5.6% | ±5.3% | ±5.15% | ±5.06% | ±6.03% |
| Rectification system | True RMS. | | | | | | | | |
| Input resistance | Voltage input: approx. $1M\Omega$. Clamp input: $1\Omega \pm 10\%$. | | | | | | | | |

Ordering Information

MICRO HICORDER 8205-10 (1-channel recording) MICRO HICORDER 8206-10 (2-channel simultaneous recording)

The **CLAMP ON SENSOR 9650,9651** and **9668** for current measurement are not supplied with the **MICRO HICORDERs 8205-10** and **8206-10**. To measure current, an optional CLAMP ON SENSOR must be purchased separately.

CLAMP ON SENSOR 9650

Options



CONNECTION CORD 9326 1.7m (5.58ft), for 8205 and 8205-10 voltage input



Climate-resistant, 15m (49ft) roll, 10

Supplied as standard CONNECTION CORD Supplied as standard, 1.3m (4.27ft), voltage input CARRYING CASE 9344 RECORDING PAPER 9235

Supplied as standard, Holds optional accessories

15m (49.22ft) roll, 10 rolls sets; one roll only, provided with recorder

■ Option Specifications (sold separately)



CLAMP ON SENSOR 9651



CLAMP ON SENSOR 9668

| 9, |
|--------|
| |

| Individual Specifications | 9650 | 9651 | 9668 |
|--------------------------------------|-----------------------------------------------------------------------------------------------------------------|---------------------------------------------------------------|-----------------------------------------------------------------------------------------------------------------|
| Rated current | Primary: 100A AC, Secondary: 100mA AC | Primary: 500A AC, Secondary: 500mA AC | Primary: 1000A AC, Secondary: 1000mA AC |
| Secondary current amplitude accuracy | | Combined accuracy with recorder depends on recorder accuracy. | Combined accuracy with recorder depends on recorder accuracy. |
| Frequency characteristic | ±8% or better from 40Hz to 1kHz | ±3% or better from 40Hz to 1kHz | ±3% or better from 40Hz to 1kHz |
| Maximum input current | 130A continuous at 45 to 66Hz | 600A continuous at 45 to 66Hz | 1000A continuous at 45 to 66Hz |
| Application circuit voltage | 300V rms AC or less (insulated conductor) | 600V rms AC or less (insulated conductor) | 600V rms AC or less (insulated conductor) |
| Diameter of measurable conductor | ø 15mm (0.59 in) or less | IØ 46mm (I XI in) Of IESS | ø 55mm (2.17 in) or less, 80mm (3.15 in) × 20mm (0.79 in) busbar |
| | Approx. W 46mm (1.81 in) × H 135mm (5.31 in) × D 21mm (0.83 in) Cable length: 3m (9.84 ft), mass: 230g (8.1 oz) | | Approx. W 46mm (1.81 in) × H 135mm (5.31 in) × D 21mm (0.83 in) Cable length: 3m (9.84 ft), mass: 230g (8.1 oz) |

HIOKI E.E. CORPORATION

HEAD OFFICE:

81 Koizumi, Ueda, Nagano, 386-1192, Japan TEL +81-268-28-0562 / FAX +81-268-28-0568 E-mail: os-com@hioki.co.jp

HIOKI USA CORPORATION:

6 Corporate Drive, Cranbury, NJ 08512 USA TEL +1-609-409-9109 / FAX +1-609-409-9108 E-mail: hioki@hiokiusa.com

HIOKI (Shanghai) Sales & Trading Co., Ltd.: 1608-1610 Shanghai Times Square Office, 93 Huai Hai Zhong Road, Shanghai, P.R.China POSTCODE: 200021 TEL +86-21-6391-0090/0092 FAX +86-21-6391-0360 E-mail: info-sh@hioki.com.cn

Beijing Office: A-2602 Freetown, 58 Dong San Huan Nan Road Beijing, P.R.China POSTCODE: 100022 TEL +86-10-5867-4080/4081 FAX +86-10-5867-4090 E-mail: info-bj@hioki.com.cn

Guangzhou Office:

Room A-3206, Victory PlazaServices Center, No.103, Tiyuxi Road, Guangzhou, P.R.China POSTCODE:510620 TEL +86-20-38392673/2676 FAX +86-20-38392679 E-mail: info-gz@hioki.com.cn

DISTRIBUTED BY